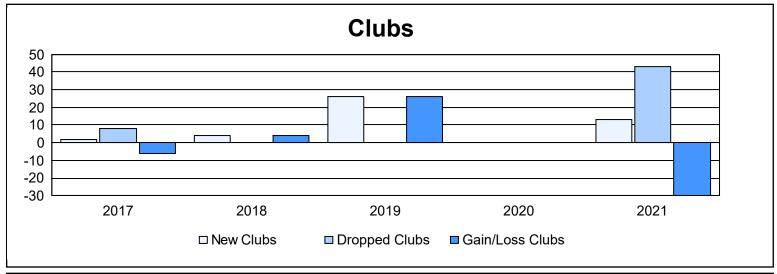
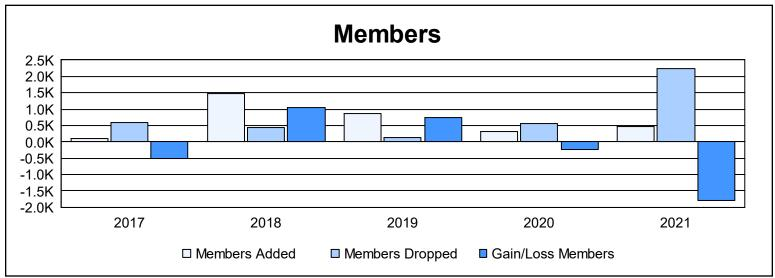
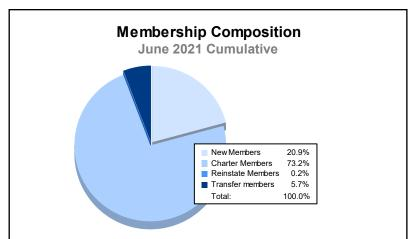
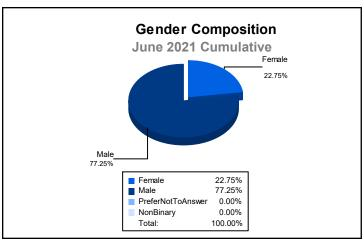
District 315A3 As of June 2021 Cumulative

Year	New Clubs	Dropped Clubs	Gain/ Loss Clubs	New Members	Charter Members	Reinstate Members	Transfer Members	Total Member Added	Total Members Dropped	Gain/ Loss Members
2016-2017	2	8	-6	49	45	0	3	97	594	-497
2017-2018	4	0	4	691	409	338	42	1,480	436	1,044
2018-2019	26	0	26	208	557	63	37	865	128	737
2019-2020	0	0	0	187	44	7	85	323	561	-238
2020-2021	13	43	-30	95	333	1	26	455	2,250	-1,795
Average	9	10	-1	246	278	82	39	644	794	-150









MBR0065 Page 2 of 2 12/6/2021 2:42:10AM